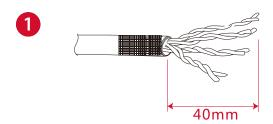
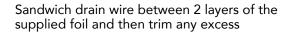
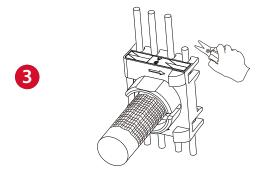
## FTP Compact Keystone Termination Instructions

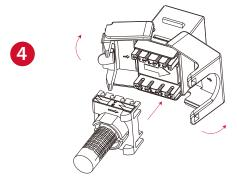




Remove 40mm of cable outer jacket

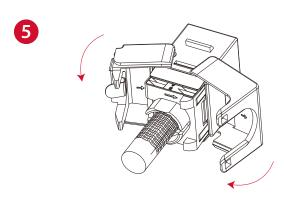


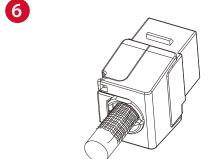




Insert the cable through the termination cap ensuring the cap fits just on the end of where the cable is stripped back to, untwist the four pairs and fan out. Following the colour code on the cap, insert the wires into their designated slots. Double check the wires are in the correct positions and then trim off the excess

Position the termination cap on the keystone IDCs, in the correct orientation using the arrows





Push the termination cap down and then close the wings

